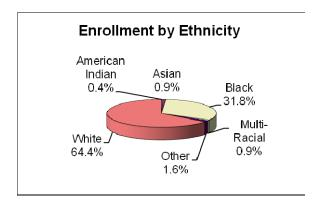
## Wallace Community College Spring Facts Spring Semester 2012

Headcount Enrollment - Credit		
Headcount FTE	4,405 2,883	

Male Female	1,485 2,920	33.7% 66.3%
Age		
Under 18	158	3.6%
18 to 24	2,342	53.2%
25 to 34	1,002	22.7%
35 to 49	704	16.0%
50 and up	199	4.5%

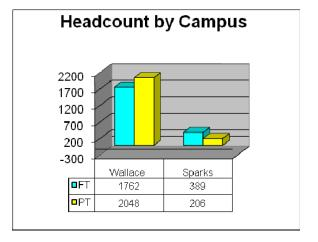
Ethnicity: (Non-Hispanic 4,327/Hispanic 78)			
White	2,835	64.4%	
Black	1,399	31.8%	
Asian	43	0.9%	
American Indian	17	0.4%	
Multi-Racial	38	0.9%	
Other	73	1.6%	



Enrollment Characteristics - Headcount			
Wallace Campus Sparks Campus High Schools	3,704 595 106	84.1% 13.5% 2.4%	
Transfer Programs Career/Tech Programs Health Sciences Pre-Health Sciences Undeclared	1,173 1,044 861 1,099 228	26.6% 23.7% 19.6% 25.0% 5.1%	
Audit Only Remedial Only	1 71		
Credit Enrollment			
Full-time Students Part-time Students	2,163 2,242	49.1% 50.9%	
First-time Freshmen Other Freshmen Sophomores Not Classified	1,191 1,523 1,462 229	27.0% 34.6% 33.2% 5.2%	
Credit Hour Production			
Wallace Campus Sparks Campus High Schools Total	36,476 6,443 327 43,246	84.3% 14.9% .8% 100%	
Non-Credit Headcount Enrollment*			
Adult Education Training for Business ar Continuing Education	nd Industry (TBI)	867 373 160	
Work Keys Job Assessr	ments*		
Profiles Conducted Individual Assessments *Fall 2011		0 451	

#### **Enrollment Headcount Summary by County**

Houston	2,000	45.4%
Dale	715	16.2%
Barbour	609	13.8%
Henry	349	8.0%
Geneva	242	5.5%
Coffee	144	3.3%



## Enrollment Summary by Top 8 High Schools

Dothan HS	322	7.3%
Northview HS	298	6.8%
Eufaula HS	255	5.8%
Rehobeth HS	225	5.1%
Carroll HS	175	4.0%
Headland HS	155	3.5%
Ashford HS	148	3.4%
Dale County HS	119	2.7%

# WCC Personnel (data as of 01/24/2012)

Full-time Faculty Part-time Faculty	134 126
Full-time Staff Part-time Staff	119 93
Total	472

(For Internal Use Only)

<b>Enrollment by Program</b>			
PROGRAM NAME	FT	PT	Cr. Hr.
Transfer AA	63	36	1119
Transfer AS	612	463	11187
Undeclared Degree	5	223	916
ADN	105	284	3528
Air Cond/Repair	30	33	546
Auto Body & Repair	8	1	134
Automotive Technology	26	13	392
BSN-University of AL	2	30	188
Business Technologies			
Accounting Technology	24	15	389
Bus. Computer Applications	6	6	114
Office Administration	28	28	536
Supervisory Management	24	25	463
Cabinetmaking	21	24	312
Carpentry	2	5	42
Child Development	52	47	964
Computer Science	49	22	767
Cosmetology	65	19	1100
Criminal Justice	77	39	1246
Drafting Technology	48	13	686
Electrical Tech. (Prison)	15	3	195
EMS/EMP	34	24	661
Industrial Sys. Tech.			
Nuclear Technology	31	31	624
Electrical Technology	18	27	381
Industrial Sys. Technology	18	9	285
Practical Nursing	100	75	1885
Pre-Health Science	485	615	10736
Masonry (Prison)	16	10	270
Medical Assistant	45	60	973
Nail Technology	9	1	111
Physical Therapist Asst	30	18	511
Plumbing	16	0	202
Radiologic Technology	20	17	419
Respiratory Therapist	16	1	223
Small Engine Repair	15	13	315
Welding	48	23	826

FT = Full-time Student Headcount PT = Part-time Student Headcount


Cr. Hrs. = Credit Hours Enrolled

### Prepared by

Frank Barefield
Director, Institutional Research
Wallace Community College
1141 Wallace Drive
Dothan, AL 36303-9234

1-800-543-2426

www.wallace.edu



www.wallace.edu

# Spring Facts Spring Semester 2012

(data as of 01/24/2012)

# **Credit Student Enrollment Summary**

Head Count	4 405
Credit Hours Produced	•
Full-time Equivalent Enrollment (FTE)	
Average Number of Hours Taken	